

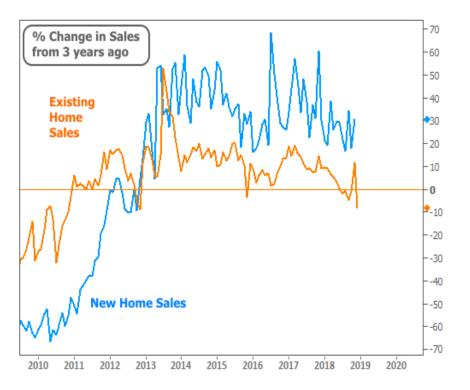
Mid Valley Financial

Mortgage Banker, Since 1985 Broker CA DRE#01206057 | NMLS ID#219418 7644 N. Palm Avenue Fresno, CA 93711 Office: (559) 432-8221 Mobile: (559) 432-8221 Fax: (559) 432-8298 info@mvloans.com View My Website

Why 2019 Could Actually be Great For Housing and Mortgage Markets

By some measures, housing and mortgage markets took a turn for the worse in 2018. Some of the weakness can be thought of in a positive light (i.e. housing "catching its breath" after a strong run). But the rest of the weakness raised questions as to how deep the housing and mortgage market corrections might go.

It's worth mentioning that different metrics suggest different conclusions. For example, compared to 3 years ago, Existing Homes Sales are nearly 10% lower at last check, but New Home Sales are 30% higher.



But this actually **isn't** the best way to make a case for the housing market at the moment. New Homes represent only a small piece of the pie. They fell harder during the Financial Crisis and have thus been able to bounce back more stably.

An optimistic viewpoint is better-served by considering the reasons behind housing's shift in 2018 and then asking ourselves "what's next?" Opinions vary as to what did the most damage to housing, but there is broad agreement that higher rates had an impact.

National Average Mortgage Rates



	Rate	Change	Points					
Mortgage News Daily								
30 Yr. Fixed	7.39%	+0.01	0.00					
15 Yr. Fixed	6.83%	+0.01	0.00					
30 Yr. FHA	6.87%	+0.01	0.00					
30 Yr. Jumbo	7.58%	0.00	0.00					
5/1 ARM	7.40%	0.00	0.00					
Freddie Mac								
30 Yr. Fixed	7.10%	-0.34	0.00					
15 Yr. Fixed	6.39%	-0.37	0.00					
Rates as of: 4/24								

Market Data

	Price / Yield	Change
MBS UMBS 6.0	99.44	-0.18
MBS GNMA 6.0	100.25	-0.15
10 YR Treasury	4.6388	-0.0034
30 YR Treasury	4.7701	-0.0011
Pricing as of: 4/24 9:53PM FST		

Recent Housing Data

		Value	Change
Mortgage Apps	Apr 24	196.7	-2.67%
Building Permits	Mar	1.46M	-3.95%
Housing Starts	Mar	1.32M	-13.15%
New Home Sales	Mar	693K	+4.68%
Pending Home Sales	Feb	75.6	+1.75%
Existing Home Sales	Feb	3.97M	-0.75%
Builder Confidence	Mar	51	+6.25%

© 2024 MBS Live, LLC. - This newsletter is a service of MarketNewsletters.com.

The interest rates provided in this newsletter are national averages from independent data sources. Rate/APR terms may differ from those listed above based on the creditworthiness of the borrower. All information provided "as is" for informational purposes only, not intended for trading purposes or financial advice.

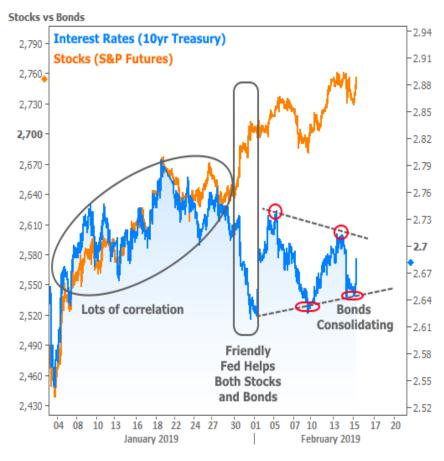
You may be thinking to yourself "wait! There's not broad agreement, because when people want to buy a house, rates don't matter." It's true that rates don't matter to a great many would-be buyers, but some buyers on the margins of qualifying for the most affordable homes suddenly find themselves unable to buy. On the other end of the spectrum, a certain percentage of potential move-up buyers simply decide it makes more sense to **stay in place** if the new mortgage payment would be too high.

With all of the above in mind, it's no surprise to see how sales responded to the **two biggest rate spikes** in recent memory (highlighted in the chart below). Notably, housing would likely already be bouncing back from the 2018 spike, but the stock crash and government shutdown caused confidence issues for some homebuyers (and paycheck issues for others!).

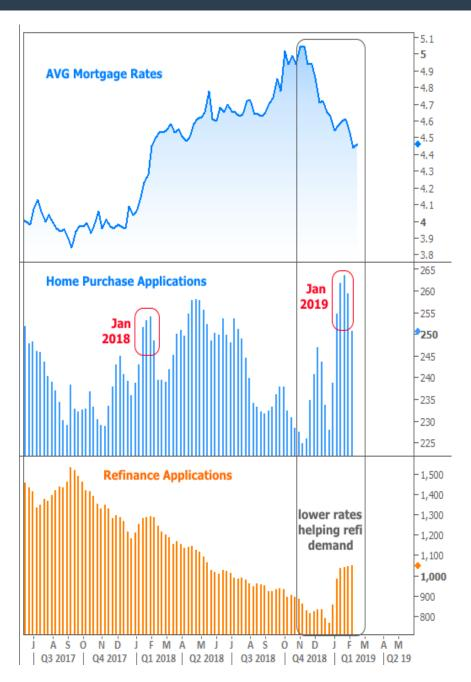


But now, rates are near their **lowest** levels in a year. As of this week, it looks like we've averted another government shutdown. And stocks have clearly been able to recapture much of the ground they'd lost.

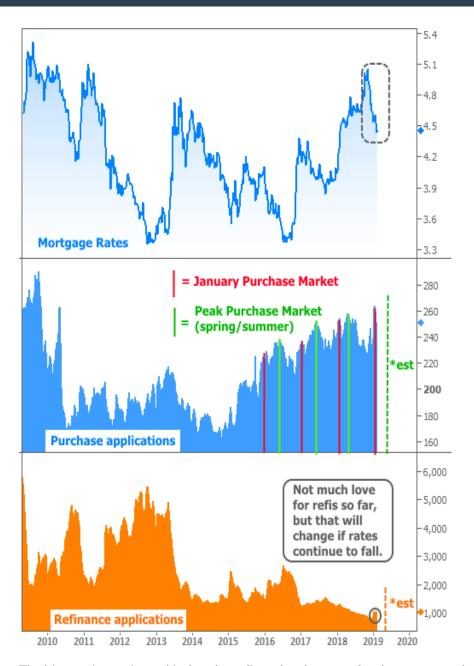
Whereas we might worry that a strong stock market could pull interest rates higher, the recent shift in tone from the Federal Reserve has allowed rates to stay near their lows **even as stocks advance**. The following chart shows how well correlated stocks and rates were heading into the Fed Announcement at the end of January, and how quickly they diverged afterward.



Crossing over to the mortgage side of the housing market, we find **even more reason to be optimistic**. When it comes to homebuyers seeking mortgages, this January has actually been better than last. Lower rates have also helped refi demand increase.



Zooming out to a wider view is even better for purchase applications. There we see a consistent trend of strength in January followed by a bigger surge as home sales hit their seasonal peak in Spring/Summer.



The bigger picture is not kind to the refi market, but very few homeowners have had an incentive to refi since rates fell in the middle of 2017. That said, rates are now on the verge of falling to levels that **would make refinancing attractive** to a majority of homeowners who bought their homes any time after the beginning of 2018.

As far as keeping track of the housing-related developments, next week brings another installment of the monthly Existing Home Sales report. It's **important to remember** that Existing Sales tend to follow Pending Sales, and we'll likely need to see a bigger bounce there before Existing Sales follow suit. Pending Sales will be released the following Tuesday, Feb 27th. If we see a noticeable improvement, it will add to the case for the housing market being on its way to a strong 2019.

Subscribe to my newsletter online at: http://housingne.ws/mvloans

Recent Economic Data

Event Importance:

No Stars = Insignificant

© 2024 MBS Live, LLC. - This newsletter is a service of MarketNewsletters.com.

The interest rates provided in this newsletter are national averages from independent data sources. Rate/APR terms may differ from those listed above based on the creditworthiness of the borrower. All information provided "as is" for informational purposes only, not intended for trading purposes or financial advice.

Read or subscribe to my newsletter online at: http://housingne.ws/mvloans

	ong islantet Weekiy					
Date	Event	Actual	Forecast	Prior		
Wednesday, Feb 13						
7:00AM	w/e MBA Purchase Index	237.7		253.1		
7:00AM	w/e Mortgage Refinance Index	1052.4		1053.4		
8:30AM	Jan CPI mm, sa (%)	0.0	0.1	-0.1		
8:30AM	Jan Core CPI Year/Year (%)	+2.2	2.1	2.2		
Thursday, F	eb 14					
8:30AM	Jan Producer Prices (%)	-0.1	0.1	-0.2		
8:30AM	Jan Core Producer Prices YY (%)	+2.6	2.5	2.7		
8:30AM	Dec Retail Sales (%)	-1.2	0.2	0.2		
8:30AM	w/e Jobless Claims (k)	239	225	234		
10:00AM	Nov Business Inventories (%)	-0.1	0.3	0.6		
Friday, Feb	15					
8:30AM	Jan Import prices mm (%)	-0.5	-0.1	-1.0		
8:30AM	Jan Export prices mm (%)	-0.6	-0.1	-0.6		
8:30AM	Feb NY Fed Manufacturing	8.8	7.00	3.90		
9:15AM	Jan Industrial Production (%)	-0.6	0.1	0.3		
9:15AM	Jan Capacity Utilization (%)	78.2	78.7	78.7		
10:00AM	Feb 5yr Inflation Outlook (%)	2.3		2.6		
10:00AM	Feb Consumer Sentiment	95.5	93.0	91.2		
10:00AM	Feb 1yr Inflation Outlook (%)	2.5		2.7		
Tuesday, Fe	eb 19					
10:00AM	Feb NAHB housing market indx	62	59	58		
Wednesday	/, Feb 20					
7:00AM	w/e MBA Purchase Index	232.7		237.7		
7:00AM	w/e Mortgage Refinance Index	1084.4		1052.4		
Thursday, F	eb 21	'	'			
8:30AM	Feb Philly Fed Business Index	-4.1	14.0	17.0		
8:30AM	Dec Durable goods (%)	1.2	1.5	0.7		
8:30AM	Dec Nondefense ex-air (%)	-0.7	0.2	-0.6		
8:30AM	w/e Jobless Claims (k)	216	220	239		
10:00AM	Jan Exist. home sales % chg (%)	-1.2	0.8	-6.4		
10:00AM	Jan Existing home sales (ml)	4.94	5.00	4.99		



10:00AM Jan Leading index chg mm (%)

-0.1

0.1

-0.1

Who is Mid Valley Financial?

Mid Valley Financial, located in Fresno, CA, is the Central Valley's premier destination for a wide range of residential and commercial real estate loans. Our commitment to excellence has made us a trusted partner for property buyers and investors seeking tailored financial solutions.

Why Choose Us:

With a track record spanning back to our inception in 1985, we have established ourselves as a reliable and innovative lender. We proudly serve properties exclusively within California, having funded loans in all 58 counties of the state. Our deep-rooted experience enables us to navigate complex loan scenarios with expertise and efficiency.

Our Approach:

At Mid Valley Financial, we prioritize your financial goals. Whether you're a first-time homebuyer, envisioning your dream property, refinancing an existing mortgage, or looking to tap into your property's equity, our seasoned loan officers offer a wealth of knowledge and over 300 years of collective experience. We ensure that your funds are prepared when you need them, providing a smooth and swift loan process.

Unlocking Possibilities:

As one of California's leading direct lenders, we've streamlined the loan process, minimizing obstacles that often deter borrowers. Many of our clients receive approvals within an hour, showcasing our dedication to quick and hassle-free solutions.

Your Journey with Us:

Contact the MVF team today and let us put your journey to property ownership on cruise control. Our mission is to empower borrowers while fostering enduring and meaningful relationships. With highly competitive rates, a commitment to transparency, and a dedication to your financial success, Mid Valley Financial is your partner in realizing your real estate aspirations.

Mid Valley Financial

NAG